## **CYO- East State Street**

Terrific Tigers & Fanatics Falcons 2019-2020



- I will teach you in a room.
- I will teach you now on Zoom.
- I will teach you in your house.
- I will teach you with a mouse.
- I will teach you here and there.
- I will teach you because I care.
- So just do your very best.
- And do not worry about the rest.





Our CYO Students have received multiple ways of staying connected and putting learning first... CYO staff making learning packets for Ms. Maritza to deliver to the students homes.....






### We created Seasaw.com profiles



https://app.seesaw.me/#/activities/class/class.54b8d6c7-2e46-49dd-80ca-9bf 259468e75 Ms. Maritza hand delivered the learning packets to the students and parents. They were really happy to see her....





## Here are some of the ways we have kept in contact with our students and their Families....

Google Duo



### We made FaceTime calls using our personal iphone



### Scheduled Zoom meetings







## We created our own videos



### https://youtu.be/r9hLD8zSV4M



https://youtu.be/MCbiRnpyBAg

### Let's get our students moving... Homemade Obstacle course created by Ms. Leah

#### https://youtu.be/RURIREIfJvY



## Make a pattern with your teacher... 📌 🏶 🎇 🏶 🌟



#### https://youtu.be/hOKzdoXBAo4

### Good morning message songs

https://youtu.be/5qNMJ3Exjco



Mr. Lamar created a website for the students to complete virtual activities.....



### The students could create a monster with Ms. Nicole

Hi! This is Miss Nicole from CYO! I would love to do a video chat to make a monster with your child! We will be learning about shapes, colors, & body parts! When done, I can mail the monster to your home!

¡Hola! Esta es la señorita Nicole de CYO! ¡Me encantaría hacer un video chat para hacer un monstruo con tu hijo! ¡Aprenderemos sobre formas, colores y partes del cuerpo! Cuando termine, ¡puedo enviar el monstruo a tu casa!





# Live Puppet show with Ms. Nicole along with Read Alouds with props....





### One to one individualized instruction (Small Group)



I had a wonderful time with Makynzie. We learned about letters and writing letters in her name, for example the letter "M". She was so excited to see her teacher. She practiced writing the capital letter "A" and the lower case "a".





### Small Group





Makynzie and I had a wonderful time conducting this experiment, she was able predict everything correctly. Around your hom gather or collect small manipulative (ie. legos egg, spoon, rock, bread, paper, etc.) Before thi experiment, make predictions with your student. Ask your student if he/ she thinks thi items collected will sink or float. Place items i bowl of water to see if your student's prediction is correct.

Materials: small manipulative, bowl of water

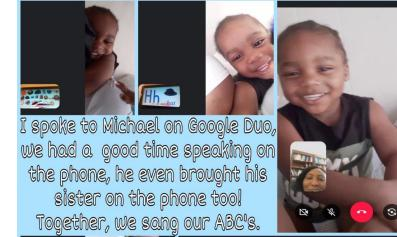






Brandon I did read aloud, we read the book " Animals in the Zoo." We also, sounded out letters, for example, C, G, M, and L. Lastly, we counted numbers.

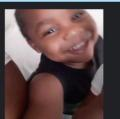
### We just loved seeing their smiling faces.....











### Parents sent in videos.....

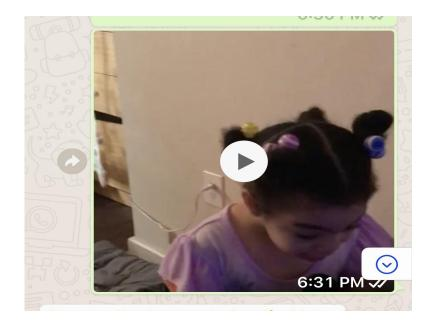
Using WhatsApp





# More videos of our students during (SMALL Group)sorting, counting, and singing.





### (Small Group) Letter of the Week.... Ee. Count to 10 https://youtu.be/IC3Y07/24Ng)





### We shared Special Occasions..... Happy Birthday Freddy & Dylan 🕊 🌻 🌻






### We personally dropped off gifts for their Birthday...... Happy Birthday Andrea 👕









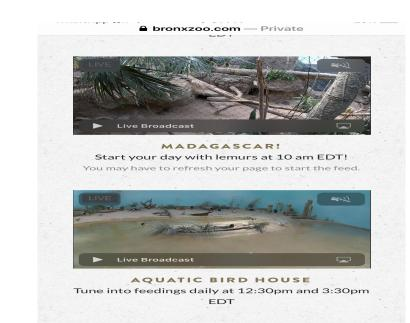


### We went on virtual Field Trips

#### https://bronxzoo.com/virtual-zoo/live-cams?fbclid=IwAR3EM3kLagwZvB2zTIhfnm 6kHkFUsuozvgVvBfRwgBMdYda5Lzi3ZrXGyxA



#### Live Cams bronxzoo.com



# We had Professional Development trainings via Zoom



### We also had staff meetings....








### **Teacher/ Teacher Assistant Prep Time**



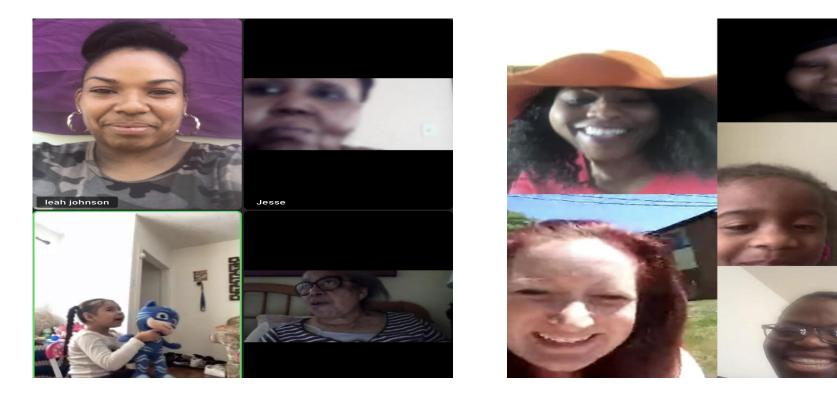


### Individual teaching sessions

Brainstorming cool innovative ideas 💡



### **Director and Supervisor Observation**



CYO Moving Up Ceremony "Drive By"





### The staff decorated their cars





### Made posters





## CYO's East State Street Preschool Graduates

### Jaycob





### Freddy





### Angel





#### Joshua





#### Maxx





#### Makenzie





#### Lia





#### Dylan





### Makynzie





#### Marel





#### Eliel






### The CYO staff would like to say.....

I hope that you and your families are practicing social distancing and remaining safe.... Look forward to seeing you next year! Have a great summer!

# Mrs. Jane https://youtu.be/ kjqBuyFc3Nc





## Mrs. Leah

## https://youtu.be/gdSH4OOo2q



# https://yout u.be/An56G

<u>x8Hzec</u>



## Mr. Lamar



# Ms. Maritza https://yout u.be/t7bspY <u>ScitM</u>





# Ms. Niki https://youtu.be/ HzBjYMXBX7U

